# Influenza Surveillance 2015-2016

Week 17 & 18 (Apr.24-May 7, 2016)

Data extracted May 13, 2016 at 11:00 am

Next report date: May 27 (May 8-21)

#### Confirmed influenza A cases

• Week 17: 3

• Week 18: 0

Confirmed influenza B cases

• Week 17: 8

• Week 18: **12** 

Since Sept. 1, 2015:

Influenza A cases: 847Influenza B cases: 184

Laboratory

Calls to Influenza Service at Health Links–Info Santé

Week 17: 10Week 18: 7

\_ . . . .

Percent of visits to sentinel physicians due to ILI

• Week 17: 2

• Week 18:0

ILI cases per day in Emergency Department

• Week 17: 130

• Week 18: 136

Influenza-Like-Illness (ILI)

As of Apr. 30, 2016:

 Percent of Manitobans immunized with the seasonal influenza vaccine: 22.4%

The quadrivalent influenza vaccine, available in Manitoba, protects people from four influenza strains that appear to be circulating.

 Fluzone® Quadrivalent (Sanofi Pasteur) vaccines are still available.

Immunization

Cases and cumulative incidence rates (cases per 100,000 population) since Sept. 1, 2015:

• Winnipeg: 362 (48.6)

• Southern: 153 (80.2)

• Interlake-Eastern: 97 (76.6)

• Prairie Mountain: 215 (128.1)

• Northern: 204 (270.7)

Regional Health Authority

Laboratory-confirmed outbreaks in Week 17 and 18:

• 0 outbreaks of influenza A

• 1 outbreak of influenza B

Since Sept. 1, 2015:

- 17 outbreaks of influenza A
- 2 outbreaks of influenza B
- 1 outbreak of influenza A & B

Outbreak

hospital admissions.

Severe outcomes associated with laboratory-confirmed influenza diagnosis in Week 17 and 18:

- 4 hospitalizations
- 0 ICU admissions
- 0 deaths

Since Sept. 1, 2015:

- 283 hospitalizations
- 77 ICU admissions
- 22 deaths

Severity

Oseltamivir dispensed from community retail pharmacies:

- Week 17: 61 units
- Week 18: 39 units
- Since Oct. 1, 2015: 2,937 units

Isolates resistant to antiviral since Sept. 1, 2015 in Canada:

- Oseltamivir: 9
- Zanamivir: 0

**Antiviral** 

The overall influenza activity in Manitoba in last two weeks was low after the continuous decrease since beginning of March according to most surveillance indicators. The current influenza activity was mostly due to Influenza B. In Week 17 and 18, one outbreak of influenza B occurred in a long term care facility and there were three influenza B-associated

According to the weekly FluWatch report by the Public Health Agency of Canada, elevated influenza B activity persisted in many regions across Canada. The FluWatch weekly report stopped after Week 17 and the monthly report will be published starting on May 27, 2016 during the summer.

As of April 17, the World Health Organization reported that a predominance of influenza B activity continued in North America, Northern Temperate Asia, South-East Asia and Europe. In a few countries in the Southern Hemisphere, slight increases in influenza-like illness (ILI) activity were reported.

**Summary: Low activity** 

**Note**. Numbers are subject to change. Missed events in the current weekly report due to a delay of submission to MHHLS will be reported in later weeks when data become available.

# **Laboratory Surveillance**

Reports of influenza nucleic acid detection, culture isolation, and enzyme immunoassay (EIA) detections are received from Cadham Provincial Laboratory (CPL) and occasionally other laboratories. These reports are forwarded to Epidemiology and Surveillance (E&S) within 24 hours of confirmation. CPL also performs testing for other respiratory viruses including parainfluenza, RSV, adenovirus, rhinovirus, coronavirus, enterovirus, and bocavirus, which are reported to E&S on a weekly basis. The specimen collection date for the lab confirmation of influenza was used to assign cases to epidemiology weeks.

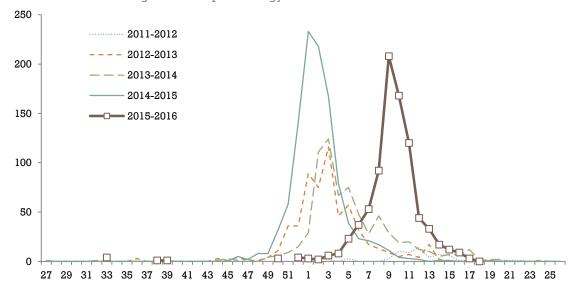


Figure 1. Laboratory-confirmed influenza A cases by week, Manitoba, 2015-2016

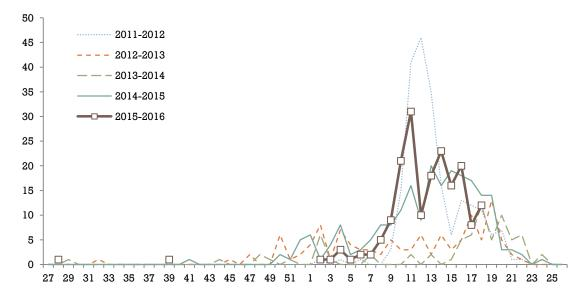


Figure 2. Laboratory-confirmed influenza B cases by week, Manitoba, 2015–2016



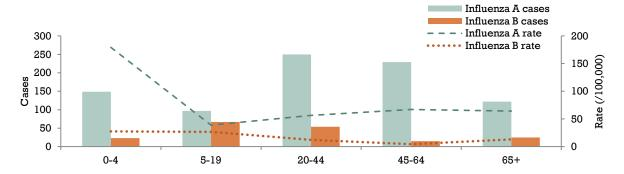


Figure 3. Influenza cases and rate by influenza type and age group, Manitoba, 2015–2016

#### Health Links - Info Santé

Health Links–Info Santé is a 24-hour, 7-days a week telephone information service. It is staffed by registered nurses with the knowledge to provide answers to health care questions and guidance to appropriate care over the phone. When a caller phones Health Links–Info Santé and selects Influenza Service, they are given an option to select information on (1) the groups of individuals who are at an increased risk of serious illness, (2) how to arrange an influenza vaccine, (3) the annual influenza immunization campaign, or (4) the management of influenza and its potential complications.

The number of calls to Health Links – Info Santé overall continued to be low after a small peak in Week 10.

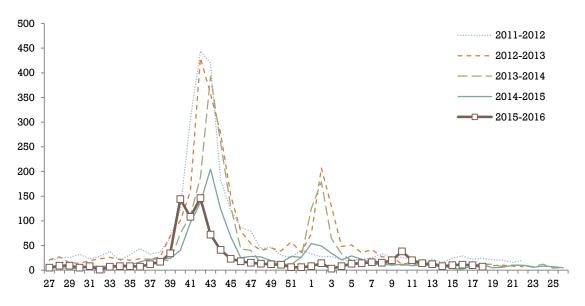


Figure 4. Calls to Health Links - Info Santé by week, Manitoba, 2015-2016

#### ILI

### ILI visits to sentinel physicians

Manitoba participates in *FluWatch*, the Canada's national surveillance system co-ordinated by Public Health Agency of Canada (PHAC), which monitors the spread of influenza and ILI on a year-round basis. *FluWatch* consists of a network of laboratories, hospitals, doctor's offices and provincial and territorial ministries of health. In 2015–2016, there were 19 sentinel physicians recruited throughout Manitoba. They are requested to report to *FluWatch* weekly. E&S receives weekly reports from *FluWatch* which present the ILI rate for Manitoba and for



each of the participating sentinel physicians. Note that the reporting sentinel physicians are different by week and their reports may not be representative of ILI activity across the province.

The weekly percentage of patient visits to sentinel physicians due to ILI overall decreased since Week 10.

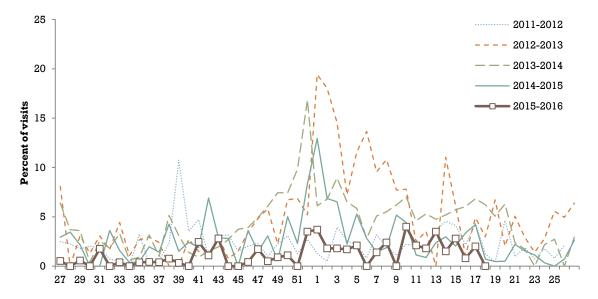


Figure 5 Percent of patient visits to sentinel physicians due to ILI by week, Manitoba, 2015-2016

### **ILI visits to Emergency Department**

E&S receives the summary report for the daily ILI related visits to Emergency Department at Winnipeg Regional Health Authority (WRHA) on a weekly basis. ILI cases are defined as patients whose triage chief complaints contain either of these symptoms: weakness, shortness of breath, cough, headache, fever, cardiac/respiratory arrest, sore throat, and upper respiratory tract infection complaints.

The number of ILI cases and as % of total visits to Emergency Department continued to decrease since early March.

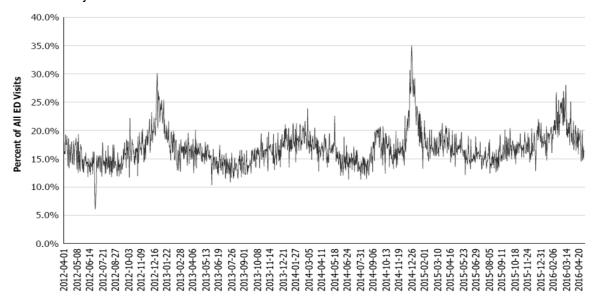


Figure 6 ILI cases as % of all visits in Emergency Department at WRHA by day, 2012–2016, Manitoba



#### **Influenza Associated Severe Outcome**

Influenza is a reportable disease. All positive influenza laboratory results are to be reported to MHHLS and referred by MHHLS to regional Public Health Offices for follow-up. Upon receiving the laboratory results, regional Public Health Offices are required to collect information on patients who were admitted into hospitals and ICUs or have died, and subsequently report the information to MHHLS on a weekly basis. Influenza associated deaths are also reported from Clinical Notification of Reportable Diseases and Conditions forms. Other sources may report influenza associated deaths to MHHLS as well, such as outbreak summaries.

The reason for admission or death does not have to be directly attributable to influenza; rather, the admission or death is temporally associated with a positive influenza laboratory result. The specimen collection date for the lab confirmation of influenza is used to assign cases to epidemiology weeks. Aggregate data from the weekly public health surveillance are also reported to PHAC for national surveillance on a weekly basis.

The number of hospitalized influenza patients continued to decrease since early March.

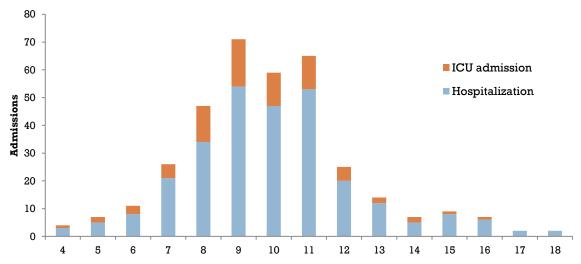


Figure 7 Hospitalized influenza patients by week, Manitoba, 2015-2016

Most hospitalized influenza patients this season were aged below 65 years. Around 10% of all ICU admitted patients were aged below 5 years and only 15% were aged 65 years and older. Nearly 60% of influenza associated deaths occurred in patients below 65 years.

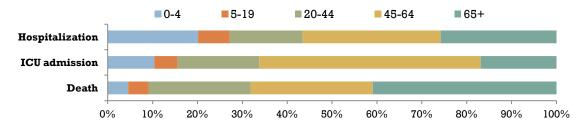
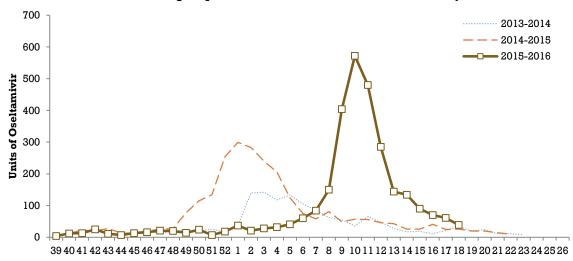


Figure 8 Percent of hospitalized influenza patients by age, Manitoba, 2015-2016

### **Antiviral Dispensing**

Daily units of antiviral drug, Oseltamivir (Tamiflu®), dispensed to Manitoba residents during an influenza season are reported to E&S from Drug Programs Information Network (DPIN) on a weekly basis since October 1 each season. Only drugs dispensed from community retail pharmacies are included in this report. Antiviral drugs dispensed to in-patients or through nursing stations could not be included due to lack of data.





The units of antiviral drug dispensed continued to decrease since early march.

Figure 9 Units of Oseltamivir dispensed by week, Manitoba, 2015-2016

#### **Antiviral Resistance**

Influenza and Respiratory Viruses Section of National Microbiology Laboratory (NML) undertakes enhanced surveillance, investigations, and research on influenza and other respiratory pathogens. A random sample of positive influenza specimens isolated by culture is referred from each provincial laboratory to NML for strain characterization and antiviral resistance testing. The aggregate level information is then shared with provinces and territories on a weekly basis.

In Canada, all influenza viruses tested to date were sensitive to Zanamivir. Of all the viruses tested, nine H1N1 viruses were resistant to Oseltamivir with an H275Y mutation. In comparison, almost all viruses tested were resistant to Amantadine.

Table 1. Antiviral resistance of isolates by influenza type and subtype since September 1, 2015 in Canada and Manitoba, 2015–2016

		Oseltamivir		Zanamivir		Amantadine	
		# Resistant	# Sensitive	# Resistant	# Sensitive	# Resistant	# Sensitive
Canada	A(H3N2)	0	170	0	170	213	1
	A(H1N1)	9	889	0	898	1,262	1
	В	0	425	0	425	N/A	N/A
Manitoba	A(H3N2)	0	2	0	2	6	0
	A(H1N1)	0	22	0	22	41	0
	В	0	6	0	6	N/A	N/A

N/A = Not applicable

#### **Immunization**

# 2015-2016 Season

As per World Health Organization (WHO), all seasonal quadrivalent influenza vaccines for **2015–2016** in the northern hemisphere contain:

- A/Switzerland/9715293/2013(H3N2)-like virus;
- A/California/7/2009(H1N1)pdm09-like virus;
- B/Phuket/3073/2013-like virus;
- B/Brisbane/60/2008-like virus (quadrivalent vaccines).



For the 2015–2016 influenza season, MHHLS is allotted quadrivalent inactivated vaccine (QIV), Fluzone® Quadrivalent (Sanofi Pasteur), and quadrivalent live attenuated influenza vaccine (QLAIV) FluMist® Quadrivalent (AstraZeneca), as part of the province's Publicly-Funded Seasonal Influenza Immunization Program.

#### 2016-2017 Season

As per World Health Organization (WHO), all seasonal quadrivalent influenza vaccines for **2016–2017** in the northern hemisphere contain:

- A/Hong Kong/4801/2014(H3N2)-like virus;
- A/California/7/2009(H1N1)pdm09-like virus;
- B/Brisbane/60/2008-like virus;
- B/Phuket/3073/2013-like virus (quadrivalent vaccines).

## **Circulating Strain**

NML antigenically characterizes influenza viruses received from Canadian laboratories year-round. In Manitoba, a random sample of positive influenza specimens isolated by culture is referred from CPL to NML.

Since September 1, 2015, NML has characterized 2,391 influenza A and B viruses.

- 1. 209 influenza A(H3N2) viruses:
  - 58 influenza A(H3N2) viruses were antigenically characterized as A/Switzerland/9715293/2013, the influenza A(H3N2) component in the 2015–2016 influenza vaccine.
  - 151 influenza A(H3N2) viruses did not grow to sufficient hemagglutination titers for antigenic characterization by hemagglutination inhibition assays. Therefore, genetic characterization was performed. Sequence analyses showed that those influenza A(H3N2) viruses belonged to a genetic group in which most viruses were antigenically related to A/Switzerland/9715293/2013.
- 2. 1,309 influenza A(H1N1) viruses:
  - 1,309 influenza A(H1N1) viruses characterized were antigenically similar to A/California/7/2009, the influenza A(H1N1) component in the vaccine.
- 3. 873 influenza B viruses:
  - 176 influenza B viruses characterized were antigenically similar to B/Phuket/3073/2013 (Yamagata lineage), the influenza B component in the vaccine.
  - 697 influenza B viruses were characterized as B/Brisbane/60/2008-like (Victoria lineage), the influenza B component in the quadrivalent vaccine.

Table 2 Influenza Strain Characterization reported by NML since September 1, 2015, Canada, 2015-2016

Strain	Number of viruses		
	Canada	Manitoba	
A/Switzerland/9715293/2013(H3N2)-like	58	1	
A/California/7/2009(H1N1)-like	1,309	42	
B/Phuket/3073/2013-like	156	5	
B/Brisbane/60/2008-like	697	11	



#### **Abbreviations**

- CPL = Cadham Provincial Laboratory
- E&S = Epidemiology and Surveillance
- ICU = Intensive Care Unit
- ILI = Influenza Like Illness
- LTCF = Long Term Care Facility
- MHHLS = Manitoba Health, Healthy Living and Seniors
- NML = National Microbiology Laboratory
- PHAC = Public Health Agency of Canada
- RHA = Regional Health Authority
- WHO = World Health Organization
- WRHA = Winnipeg Regional Health Authority

## **Explanatory Notes and Definitions**

#### **Cumulative data**

Cumulative data include updates to previous weeks. Due to reporting delays or amendments, the sum of weekly report totals may not add up to cumulative totals.

# **Data extraction date**

Manitoba-specific information contained within this update is based on data confirmed in SIS databases at 11:00 am on the date of data extraction.

### **Epidemiology week**

Time trends in this report were analyzed by epidemiology week, a schedule used by the national FluWatch program coordinated by the Public Health Agency of Canada (PHAC).

#### **Incidence rate**

Incidence rate measures the frequency with which influenza occurs in a region. It is calculated as the total number of new cases this influenza season multiplied by 10,000 and divided by the total population in each region. Regional populations as of June 1, 2014 are provided by Information Management & Analytics at MHHLS.

#### ILI in the general population

Acute onset of respiratory illness with fever and cough and with one or more of the following – sore throat, arthralgia, myalgia, or prostration, which is likely due to influenza. In children under 5, gastrointestinal symptoms may also be present. In patients under 5 or 65 and older, fever may not be prominent.

# ILI outbreaks

Schools: Greater than 10% absenteeism (or absenteeism that is higher (e.g. >5-10%) than expected level as determined by school or public health authority) which is likely due to ILI.

Hospitals and residential institutions: Two or more cases of ILI within a seven-day period, including at least one laboratory confirmed case.

Other settings: Two or more cases of ILI within a seven-day period, including at least one laboratory confirmed case; i.e. workplace, closed communities.

# Specimen collection date

The date the laboratory specimen was taken is used to assign cases to the appropriate week in this report. However, hospitalized/ICU cases are reported based on laboratory report date.

# Epidemiology and Surveillance Manitoba Health, Healthy Living and Seniors

flusurveillance@gov.mb.ca / (204)786-7335

For other Epidemiology and Surveillance reports, please view the Manitoba Health internet website: http://www.gov.mb.ca/health/publichealth/surveillance/index.html

For national surveillance data, refer to: <a href="http://www.phac-aspc.gc.ca/fluwatch/index-eng.php">http://www.phac-aspc.gc.ca/fluwatch/index-eng.php</a>

